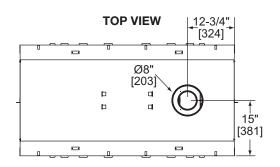
Specifications MARQ42ST

MAJESTIC

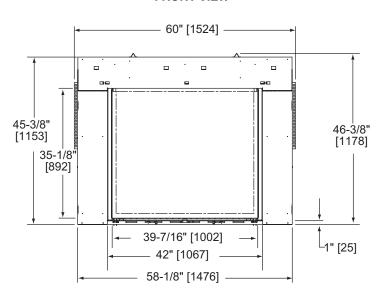
Please consult the manufacturer's installation manual for all details and requirements before making a final design layout decision.

MARQUIS II 42 SEE-THROUGH Direct Vent Gas Fireplace

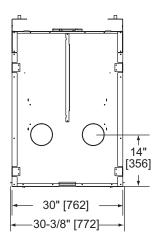
MODEL	HEIGHT		FRONT WIDTH		BACK WIDTH		DEPTH		GLASS SIZE
MARQ42ST	ACTUAL	FRAMING	ACTUAL	FRAMING	ACTUAL	FRAMING	ACTUAL	FRAMING	39-7/16" x 35-1/8" [1002 X 892]
57,500 BTU (NG) 52,000 BTU (LP)	46-3/8" [1178]	46-1/2" [1181]	60" [1524]	60-1/4" [1530]	60" [1524]	60-1/4" [1530]	30" [762]	30" [762]	

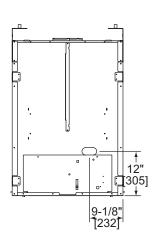


FRONT VIEW



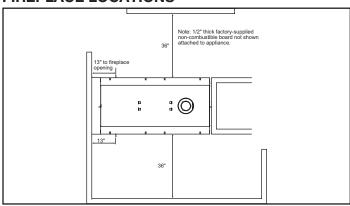
LEFT SIDE RIGHT SIDE



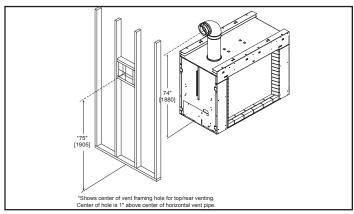


Specifications MARQ42ST

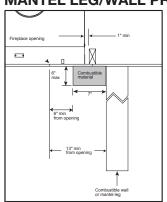
FIREPLACE LOCATIONS

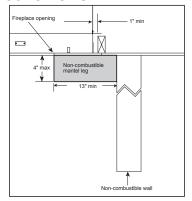


WALL PENETRATION

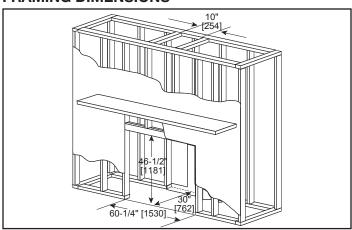


MANTEL LEG/WALL PROJECTIONS

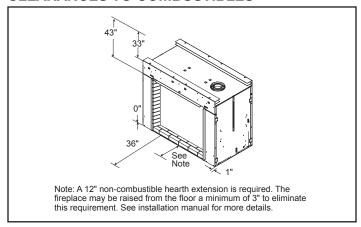




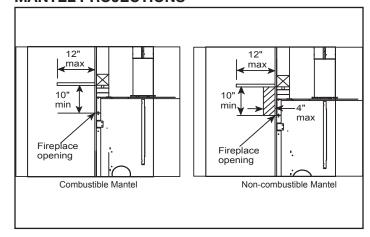
FRAMING DIMENSIONS



CLEARANCES TO COMBUSTIBLES



MANTEL PROJECTIONS



PRODUCT LISTING CODES				
US	ANSI Z21.88a-2007			
CAN	CSA 2.33a-2007			
CUL US LISTED	UL307B			

Product information provided is not complete and is subject to change without notice. Product installation must adhere strictly to instructions accompanying product to avoid risk of fire and potential injury.

