

## **SUBMITTAL 24RLXFWH**



#### **Inverter Driven Heat Pump**

Job Name	
Location	 Date
Engineer	Approval
Submitted To	Construction
Submitted By	Unit No
Reference	Drawing No

## **PRODUCT FEATURES**

Auto Changeover 24 hr. Timer Auto Louver: 4 way Minimum Heat Mode Wireless Remote control Auto Restart Economy Mode Base Pan Heater

MODEL NUMBERS



Heating down to -15°F outdoor temperatures



24,000 BTU Single Zone XLTH Wall Mounted System





MODEL NUMBERS				
Indoor Unit			ASU24RLF	
Outdoor Unit		AOU24RLXFWF		
System			24RLXFWH	
EFFICIENCIES				
SEER			19.5	
EER			12.5	
HSPF			10.5	
	kW/kW		3.40	
СОР	Btu/hW		11.6	
OUTDOOR TEMPER		N RANGE	11.0	
Cooling			-5 to 115 (-20 to 46)	
Heating	°F(°C)	-15 to 75 (-26 to 24		
CAPACITIES			15 (0 / 5 ( 20 (0 2 1)	
	Rated		22,000	
Cooling	Min.–Max.	-	9900-27300	
	Rated	BTU/hW	25,500	
Heating	Min.–Max.		7500-36200	
LINESET REQUIREM			7500 50200	
Connection Method			Flare	
Liquid			Ø 3/8 (Ø 9.52)	
Gas	in (mm)		Ø 5/8 (Ø 15.88)	
Pre-Charge Length			66 (20)	
Minimum Length			16 (5)	
Maximum Length	- ft (m)		164 (50)	
Max. Height Diff.	-		98 (30)	
INDOOR DIMENSIO	NS & WEIGHT	1	()	
	in		12-5/8 × 39-1/4 × 9	
Net (H x W x D)	mm		320 × 998 × 228	
c (11 11 D)	in		12-3/5 × 42-15/16 × 16-7/8	
Gross (H x W x D)	mm		319 × 1090 × 429	
Net Weight			31 (14)	
Gross Weight	lb (kg)	40 (18		
OUTDOOR DIMENS	IONS & WEIGHT	I		
	in		32-11/16 × 35-7/16 × 13	
Net (H x W x D)	mm		830 × 900 × 330	
c (11 ) 11 - 5)	in		39-3/8 × 41-5/16 × 17-1/2	
Gross (H x W x D)	mm	1,000 × 1,050 × 44		
Net Weight		135 (61)		
Gross Weight Ib (kg)		152 (69)		
c.c.s.s mergine	1		152 (05)	

#### Warranty Information



7 Year Compressor, 5 Year Parts out-of-the-box Warranty



10 Year Compressor, 10 Year Parts Warranty when registered within 60 days of installation in a residence



12 Year Compressor, 12 Year Parts Warranty when registered within 60 days of installation in a residence, and installed by a Fujitsu Elite contractor

ACCESSORIES	
UTY-TTRX	3rd Party Thermostat Converter
UTY-RNNUM	Wired Remote
UTY-RVNUM	Wired Remote w/backlight
UTY-RSNUM	Simple Remote
UTY-XWZX	Dry Contact Wire Kit
FJ-RC-WIFI-1NA	Intesis Wired WiFi Module
FJ-IR-WIFI-1NA	Intesis IR WiFi Module
UTY-TFNXZ2	WiFi Interface Module



This system combination is Energy Star qualified

" 2170200

Version 24RLXFWH -2019B



2/28/2019

Indoor Unit ETL#: 3170288 Outdoor Unit ETL#: 91987

Due to continuous product improvements, specifications are subject to change without notice. Please log in to the Fujitsu Portal for the most up-to-date documentation https://portal.fujitsugeneral.com

# FUJITSU

# **SUBMITTAL 24RLXFWH**



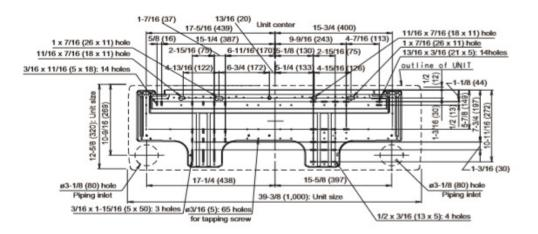
#### Inverter Driven Heat Pump

FAN DATA				
FAN DATA			1	650 (1120)
Indoor Unit Airflow Rate	Cooling	High	- - - CFM (m3/h)	659 (1120)
		Medium		530 (900)
		Low		435 (740)
		Quiet		365 (620)
		High		677 (1150)
	Heating	Medium		530 (900)
	liceting	Low		435 (740)
		Quiet		365 (620)
Outdoor Unit	Cooling		Ī	2,001 (3,400)
Airflow Rate	Heating			2,119 (3,600)
SOUND PRESSURE				
		High	dB (A)	49
	Cooling	Medium		42
	Cooling	Low		37
Indoor Unit		Quiet		33
		High		49
	U.S. N.S. S	Medium		42
	Heating	Low		37
		Quiet		33
0	Cooling			54
Outdoor Unit	Heating			55
REFRIGERANT			·	
Туре				R410A
Charge	lb oz			4 lb 10.1 oz
Charge	kg			2,100
Oil Type				POE (RB68)

#### 24,000 BTU Single Zone XLTH Wall Mounted System

ELECTRICAL SP	ECIFICATIONS			
Voltage/Freque	ncy/Phase			208/230V~60HZ
Voltage Range				187-253V~60HZ
Current	Cooling	Rated		7.9
	Heating	Rated		10.5
Maximum Operating Current		Cooling	A	15
		Heating		15.5
Starting Current			_	8.6
MCA				18
Maximum Circu	it Breaker			20
	Caaliaa	Rated		1.76
loout Douros	Cooling	Min.–Max.	- kW	0.58-3.42
Input Power		Rated		2.38
	Heating	Min.–Max.		0.50-3.53
Power Factor	Cooling		%	97
	Heating			99
OTHER				
Moisture Remov	/al	pints/h (L/h)		3(6.3)
Energy Star				YES
Drain hose	Material		PVC	
Size	in (mm)	Ø 15/32 (Ø 12) (I.D.), Ø 5/8 (Ø 16) (O.D.)		
Operation Range	Cooling	°F (°C)	64 to 90 (18 to 32)	
		%RH	80 or less	
	Heating	°F (°C)	88 (30) or less	

#### Wall Bracket Data:



The Fujitsu logo is a worldwide trademark of Fujitsu General Limited. The Halcyon logo and name is a worldwide trademark of Fujitsu General Limited and is a registered trademark in Japan, the USA and other countries or areas. Copyright 2018 Fujitsu General America, Inc. Fujitsu's products are subject to continuous improvements. Fujitsu reserves the right to modify product design, specifications and information in this brochure without notice and without incurring any obligations.

Note: Specifications are based on the following conditions:

Cooling: Indoor temperature of 80°F (26.7°C) DB/67°F (19.4°C) WB, and outdoor temperature of 95°F (35°C) DB/75°F (23.9°C) WB. Heating: Indoor temperature of 70°F (21.1°C) DB/60°F (15.6°C) WB, and outdoor temperature of 47°F (8.3°C) DB/38°F (6.1°C) WB. Pipe length: 25ft. (7.5m), Height difference: 0ft. (0m) (Outdoor unit – indoor unit).



### SUBMITTAL 24RLXFWH

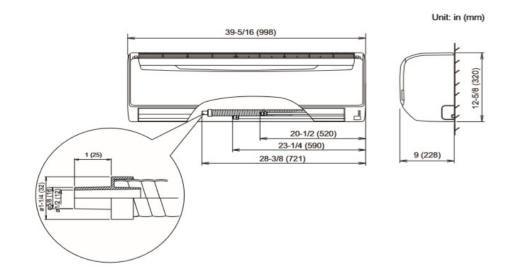


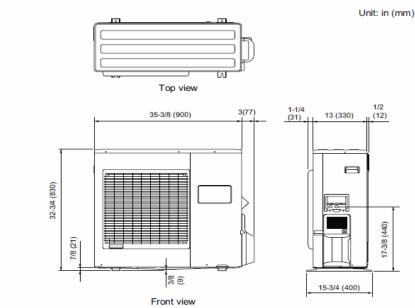
### **Inverter Driven Heat Pump**

DIMENSIONS

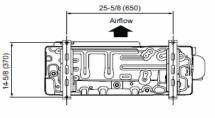
24,000 BTU Single Zone XLTH Wall Mounted System

Units: In. (mm)

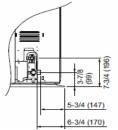




Side view



Bottom view



The Fujitsu logo is a worldwide trademark of Fujitsu General Limited. The Halcyon logo and name is a worldwide trademark of Fujitsu General Limited and is a registered trademark in Japan, the USA and other countries or areas. Copyright 2018 Fujitsu General America, Inc. Fujitsu's products are subject to continuous improvements. Fujitsu reserves the right to modify product design, specifications and information in this brochure without notice and without incurring any obligations.

Note: Specifications are based on the following conditions: Cooling: Indoor temperature of 80°F (26.7°C) DB/67°F (19.4°C) WB, and outdoor temperature of 95°F (35°C) DB/75°F (23.9°C) WB. Heating: Indoor temperature of 70°F (21.1°C) DB/60°F (15.6°C) WB, and outdoor temperature of 47°F (8.3°C) DB/43°F (6.1°C) WB. Pipe length: 25ft. (7.5m), Height difference: Oft. (Om) (Outdoor unit – indoor unit).