Specifications MARQ42

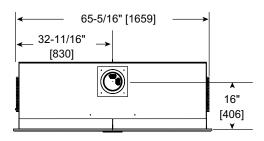
MAJESTIC

Please consult the manufacturer's installation manual for all details and requirements before making a final design layout decision.

MARQUIS II 42 Direct Vent Gas Fireplace

MODEL	HEI	HEIGHT		FRONT WIDTH		BACK WIDTH		PTH	GLASS SIZE
MARQ42	ACTUAL	FRAMING	ACTUAL	FRAMING	ACTUAL	FRAMING	ACTUAL	FRAMING	
54,500 BTU (NG 47,500 BTU (LP)	0_ 0, 0	61" [1549]	67" [1702]	65-9/16" [1665]	65-5/16" [1659]	65-9/16" [1665]	24" [610]	24" [610]	41-7/8" x 36-1/16" [1064 X 916]

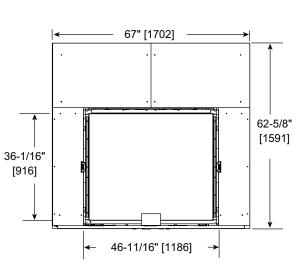
TOP VIEW



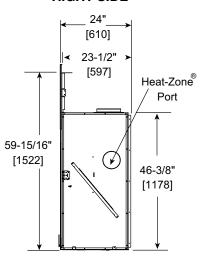
LEFT SIDE

Heat-Zone® Port Electrical Gas Access Access 2-3/4" 3-7/8" [70] **⊻** [98] 10-7/8" 16-1/8" [276] [410]

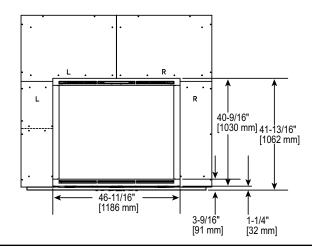
FRONT VIEW



RIGHT SIDE

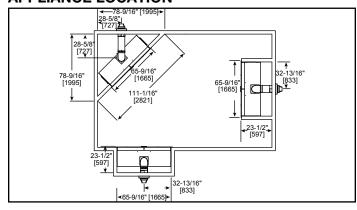


DECORATIVE FRONT

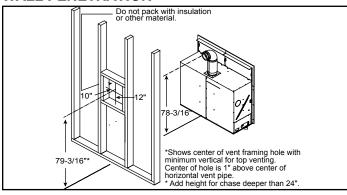


Specifications MARQ42

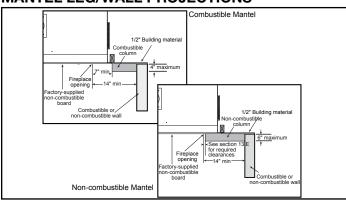
APPLIANCE LOCATION



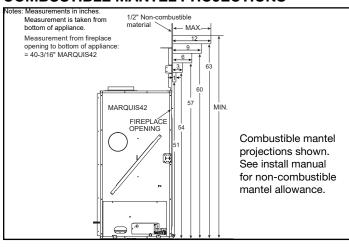
WALL PENETRATION



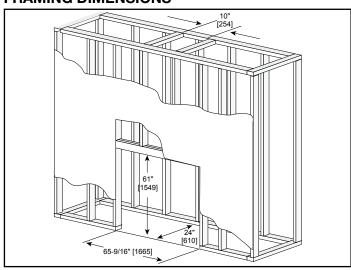
MANTEL LEG/WALL PROJECTIONS



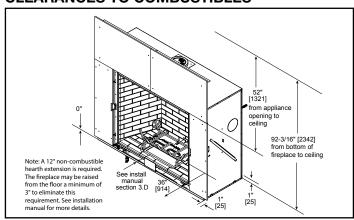
COMBUSTIBLE MANTEL PROJECTIONS



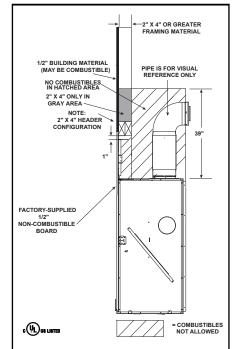
FRAMING DIMENSIONS



CLEARANCES TO COMBUSTIBLES



NON-COMBUSTIBLE ZONE



PRODUC	PRODUCT LISTING CODES				
US	ANSI Z21.88-2017				
CAN	CSA 2.33-2017				
с (П) из цетея	UL307B				

Product information provided is not complete and is subject to change without notice. Product installation must adhere strictly to instructions accompanying product to avoid risk of fire and potential injury.

MAJESTIC